Pneumatic pump BNP45



Centralized greasing systems » Pumps for centralized greasing » Pneumatic pumps

Applications

These pumps are designed to work with grease and oil, whatever environment, as long as there is compressed, these pumps are used in installations with any type of flow.

Features

- Compact
- Low air consumption
- For grease and oil
- Built-on safety valve
- Control speed by means of PLC



Description

High pressure pneumatic pump with pneumatic actuation by means of a 4-way solenoid valve, 2 positions, adjustable capacity according to the lubrication points.

It is complemented with Nortek tanks of 5, 10 kg (3 and 20 kg on request) to be chosen by the client according to their needs.

Design and operating principle

Operation is similar to most of the double action piston pumps. The pump is pneumatically operated by the solenoid valve and stops completely only in the upward stroke, performs the down stroke due to the change of the solenoid valve.

The air pressure is exerted simultaneously by the solenoid valve through the inlet and relief holes A and B, this causes the movement of the piston as shown in "Figure 1" and effects the greasing by the outlet C.

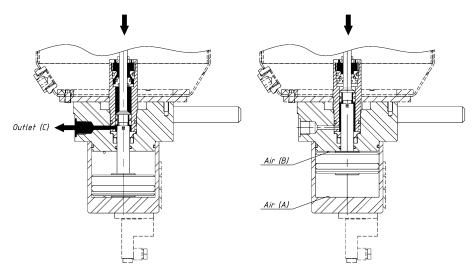


Fig.1: Illustration of operating principle

Installation

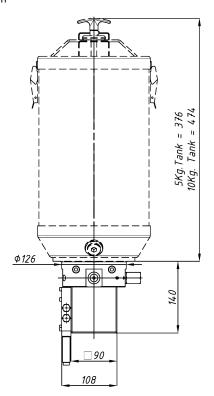
The installation is carried out with an electrical panel designed by Nortek type 2058914N-S_AL, from here the basic functions are regulated such as machine downtime or lubrication time, besides having the possibility of regulating the speed, its cycle regulation by Standard stroke is 1 s (1 s Greasing / 1 s Stop).

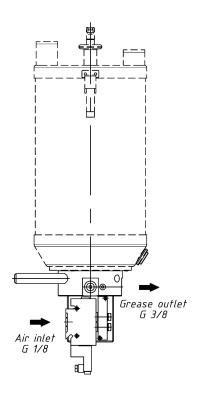
Specifications

Ratio	45 : 1
Maximum working pressure	300 bar
Recommended air pressure	< 9 bar
Recommended maximum speed	1 cycle/second
Air inlet	G 1/8
Grease outlet	G 3/8
Flow	4 cm3
Approximate weight	4,5 kg

Dimensional drawing

Dimensions in mm





Ordering information

Specifications	Reference	
Pneumatic pump	1038500.000	

Il est toujours nécessaire de définir le modèle de dépôt requis :

Specifications	Reference		
Tank 5 kg	4102105.000		
Tank 10 kg	4111110.000		

Accessories

Specifications Reference	
Tank adaptor flange 10 kg	4300159.F12
Solenoid valve 5 ways 2 positions 24 V	2032120.000

ADD CODE DEPENDING ON ASSEMBLY

	BNP45-	X	XX	-XX
Lubricant				
Oil		A		
Grease		G		
Tank				
Tank 5 kg			05	
Tank 10 kg			10	
Special code				
For non-standard elements				-XX